# State Civil Service Annual Report

FISCAL YEAR 2021-2022

Byron P. Decoteau, Jr., Director Louisiana State Civil Service



# Table of Contents

| Letter from the Director                                    | 2  |
|-------------------------------------------------------------|----|
| About our Agency                                            | 4  |
| SCS Agency Values                                           | 4  |
| SCS Commission                                              | 5  |
| Department Goals                                            | 6  |
| Organizational Structure                                    | 7  |
| Workforce Demographics                                      | 8  |
| Employee Count: Classified vs. Unclassified 8               |    |
| Gender Headcount 9                                          |    |
| Race Headcount 9                                            |    |
| Generation Headcount 9                                      |    |
| Employee Headcount by Employee Group 10                     |    |
| Employee Headcount by Agency Type 11                        |    |
| Department Headcount                                        | 12 |
| Department Full Time Equivalents                            | 13 |
| Classified Service Statistics                               | 14 |
| Classified Employees by Occupational Group 14               |    |
| Classified Employees by EEO-4 Category 14                   |    |
| Salary Distribution of Full-Time Classified<br>Employees 15 |    |
| Length of Service – Classified Employees 15                 |    |
| Number of Classified Employees by Pay Schedule 16           |    |
| Workforce Trends                                            | 17 |
| FTE Employment Levels 17                                    |    |
| Average Annual Pay Rate 18                                  |    |
| Classified Employee Turnover                                | 19 |
| Fiscal Year Reports                                         | 20 |
| Contact Information                                         | 22 |

### Letter from the Director

I am pleased to present the Louisiana State Civil Service Fiscal Year 2021-2022 Annual Report. This report includes a snapshot of Louisiana's state government workforce as of June 30, 2022. The goals and mission of State Civil Service are detailed in this report, along with a number of workforce demographics, trends, and statistics. The state's workforce is made up of two groups of employees: classified and unclassified. Under the direction of the State Civil Service Commission, our Department has constitutional authority over classified employees. To learn more about classified vs. unclassified employees, readers should refer to Article X of the State's Constitution.

This fiscal year presented challenges for many state agencies as the number of vacant jobs increased and the number of job candidates decreased – a common trend among state governments throughout our nation. State Civil Service has diligently collaborated with agency appointing authorities to recommend various strategies to increase their recruitment and retention efforts. Through support and approval by the State Civil Service Commission, many agencies have made successful strides in this area. While we continue these efforts, turnover continues to increase with a reported statewide total turnover rate for Fiscal Year 2021-2022 at 18.42%. Turnover for voluntary reasons was reported at 15.16%, an increase in 1.87 percentage points from the prior year. The department continues to monitor these increases and will continue our efforts to assist state agencies. For more information on turnover, a link has been provided at the end of this report.

As COVID-19 changed the landscape of work as we know it, we have worked with all state agencies to provide guidance on the development of telework policies. Our goal with telework has been simple, recognizing telework as a strategic recruitment and retention advantage. While telework is not a feasible option for all positions within state government, it can be an effective recruitment and retention tool for today's workforce and the workforce of the future.

Throughout the fiscal year, I am pleased and proud to say staff continues to fulfill the mission of SCS. Embedded in our agency values is a focus on integrity, customer commitment, innovation, and accountability. Our primary mission is built on the foundation of superior customer service. The staff of SCS strives to understand and anticipate our customer's needs and constantly focus on delivering products and services of the highest quality in a timely manner.

SCS staff members are very active in various professional organizations such as International Public Management Association (IPMA-HR), National Association of State Personnel Executives (NASPE), Association for Talent Development (ATD), Greater Baton Rouge Society of Human Resources Association, National Compensation Association of State Governments, and World at Work. Participation in such organizations helps agency staff to keep abreast of advancements in the field of Human Resources Management as well as future challenges. NASPE is a non-profit organization, whose purpose it is to enhance communication and the exchange of information among state personnel executives. I had the privilege of serving as President of NASPE in fiscal years 18-19 and 19-20, and currently serve as the association's Past-President.

Additionally, on behalf of the State Civil Service Commission and the Department of State Civil Service, I would like to take the opportunity to extend our sincerest gratitude to all state employees. We always

welcome any opportunity to spotlight the contributions state employees make in the workplace and in our communities.

At State Civil Service, we recognize the value of our state employees (both classified and unclassified) and we will continue to strive to provide innovative and efficient human resources programs that enables our state agencies to build and retain qualified staff that will work toward providing services to our citizens and attracting new business to Louisiana. State employees are responsible for bringing to life the vision of Louisiana. As a leader in state government and a citizen myself, I am thankful for their service.

I would also like to thank the State Civil Service Commission for their continued dedication and support to our Department and the classified workforce. The Commission remains committed to supporting the Department's initiatives to work closely with state agencies to provide a fast, effective, low-cost human resources system that ensures quality results and accountability to the public interest. Please take a moment to review our annual report and visit our website at <a href="www.civilservice.la.gov">www.civilservice.la.gov</a> to learn more about our department. To learn more about Louisiana State government visit <a href="www.louisiana.gov">www.louisiana.gov</a>.

Byron P. Decoteau, Jr. State Civil Service Director November 2, 2022

# About our Agency

### ABOUT OUR AGENCY

State Civil Service is the central human resources agency for the state of Louisiana. We promote the understanding that the most critical factor in determining the success of Louisiana state government is its workforce. Our chief responsibility is to ensure the state is equipped with innovative workforce solutions designed to meet the unique needs of each state agency's mission.

As both a regulatory and consultative agency, we provide systems and services that will enable state agencies to make merit-based, quality decisions regarding the hiring, development and retention of skilled and capable individuals.

Our policies are guided by the provisions of Article X of the Louisiana State Constitution and are implemented in a manner, which is both efficient as possible and cost effective to the citizens of Louisiana. Such policies are founded upon the principles of equal pay for equal work, equal opportunity, ability based employment and promotion, and freedom from political influence.

Our vision at State Civil Service is to set the standard of excellence in providing strategic state government workforce solutions.

### SCS AGENCY VALUES

### **INTEGRITY**

We believe that there is nothing more important than our reputation. Integrity is at the core of everything we do. We are honest and ethical because trust is key to the relationships with our stakeholders.

#### **CUSTOMER COMMITMENT**

We acknowledge every stakeholder as a customer. We are committed to anticipating their needs and proactively defining solutions.

### **INNOVATION**

We believe in building a strong workforce. We embrace the discovery of what is possible and shape opportunities that enable action, even if it involves risk and failure.

### **ACCOUNTABILITY**

We take responsibility for our actions as individuals, as team members and as an organization. We work together, support one another and never let the customers or our co-workers down.

# SCS Commission

The State Civil Service Commission is a seven-member body that has final authority over the administration of the State Civil Service system. The Commission serves as an impartial review board that enacts and adjudicates State Civil Service Rules to regulate state personnel activities, and hears appeals from classified state employees and agencies. Commission meetings and hearings are held monthly and are open to the public. Six of the Commission members are appointed by the governor; the seventh is an employee representative elected by fellow state employees. Each member serves a six-year term. When choosing an appointed member, the Governor must select from a list of three people nominated by the president of one of the state's major private universities. Current members of the Commission are listed below.

To contact Commission members, call the Department of State Civil Service at (225) 342-8272 or reach them via email at <a href="mailto:civilservicecommission@la.gov">civilservicecommission@la.gov</a>.

| STATE CIVIL SERVICE COMMISSION MEMBERS FOR FY 2021-2022 |                            |                           |                 |  |  |  |  |  |
|---------------------------------------------------------|----------------------------|---------------------------|-----------------|--|--|--|--|--|
| Name                                                    | Nominated By               | Congressional<br>District |                 |  |  |  |  |  |
| David L. Duplantier, Chairman                           | Loyola University          | 12/10/2024                | 1 <sup>st</sup> |  |  |  |  |  |
| D. Scott Hughes, Vice-Chairman                          | Centenary College          | 12/10/2022                | 4 <sup>th</sup> |  |  |  |  |  |
| John McLure                                             | Louisiana College          | 12/10/2024                | 5 <sup>th</sup> |  |  |  |  |  |
| Kristi Folse                                            | Employee<br>Representative | 05/01/2023                | 5 <sup>th</sup> |  |  |  |  |  |
| G. Lee Griffin                                          | Tulane University          | 12/10/2022                | 6 <sup>th</sup> |  |  |  |  |  |
| Ronald M. Carrere Jr.                                   | Xavier University          | 12/10/2022                | 2 <sup>nd</sup> |  |  |  |  |  |
| Jo Ann Nixon                                            | Dillard University         | 12/10/2026                | 3 <sup>rd</sup> |  |  |  |  |  |

### **Department Goals**

Provide effective Human Resources (HR) leadership driven by policies that effect transparent and accountable HR practices; resulting in employers having the key tools and skills needed to ensure that employees are empowered and equipped to accomplish the organization's desired outcomes and goals.

Provide a prompt, inexpensive system for resolving removal, discipline, rule violation, and discrimination cases that satisfies due process requirements.

Utilize technology to improve the productivity and effectiveness of State Civil Service and its user agencies.

Provide workforce development services and an objective evaluation of the human resource practices used by state agencies to manage their classified workforce. [Louisiana Constitution, Article X]

Administer the classification and compensation systems by developing and implementing flexible job evaluation and pay policies and practices that can be adapted to meet agencies' unique requirements.

Create and administer programs, rules, assistance procedures and training that promote, encourage, and enhance effectiveness, efficiency, and accountability in state agencies and their employees.

Provide processes and policies that enable state agency managers to fill vacant positions with highly qualified applicants in a timely fashion and in accordance with legal and professional standards.

# Organizational Structure

### The Department of State Civil Service is comprised of the following major divisions.

### **Administration**

Includes the Director's Office, public information, and management and finance. Provides fiscal, budgeting and personnel services for the Department, and through a shared services agreement, the division also performs these functions for three other state agencies, the Division of Administrative Law, the Ethics Administration and Municipal Fire and Police. In addition, personnel services are provided for the Board of Tax Appeals.

### **Appeals**

Serves as the clerk of court for the State Civil Service Commission by receiving employee appeals of disciplinary actions or allegations of discrimination, scheduling hearings, issuing subpoenas, and compiling the record if judicial review is sought. The Appeals Division staff attorneys also hear and decide cases for the Commission.

### **Compliance and Audit**

Provides an objective evaluation of the human resource practices used by state agencies to manage the classified work force. It assesses the effectiveness of those practices and the overall adherence to merit principles and compliance with Civil Service Rules.

### **Management Information Services**

Is comprised of two separate but related teams – the Applications & Data Management Division and Information Technology. Apps & Data Management oversees the collection, analysis, and reporting of data in regards to the State's workforce; the development and support of applications that serve the Department, Human Resources offices statewide and the public; and the storage of the Department's records and reports. The Information Technology team provides computer support services and is responsible for all components of our technical infrastructure.

### **Operations**

Consists of teams of state civil service professionals (PODS) that integrate all workforce functions (e.g. classification, pay, staffing, compensation, employee relations, etc.) into a combined single unit to address workforce needs. Each POD is headed by an Agency Relationship Manager (ARM), whose mission is to build and maintain relationships with our key stakeholders: human resources directors and agency leaders. ARMs administer tailored consultation to state agencies through the supervision of PODS.

### **Talent Development**

Manages the Comprehensive Public Training Program, which provides multimodal training and performance support for all classified employees. Serves as human performance improvement consultants for state agencies. Provides organizational and workforce development services for state agencies, including competency analysis, employee selection and development activities and workforce planning assistance.

### **Testing and Recruiting Center**

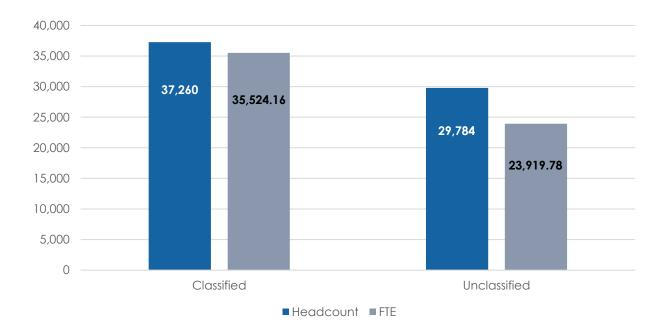
Provides a process whereby applicants for classified positions are evaluated through a validated, objective, and merit-based written examination and given scores that will assist state agencies in making effective hiring decisions.

### STATEWIDE EMPLOYEE COUNT: CLASSIFIED vs. UNCLASSIFIED

The chart below depicts the headcount and full-time equivalence (FTE) of classified employees vs. unclassified employees in Louisiana's state government workforce.

- A classified employee provides services to and for the State or any of its instrumentalities.
- Unclassified employees are specifically named in Article X of the Constitution and include, but are not limited to: elected officials, gubernatorial appointees, teaching and professional staff at universities, and members of the military.

State Civil Service has governing authority over classified employees only.



Headcount: Represents the actual number of employees.

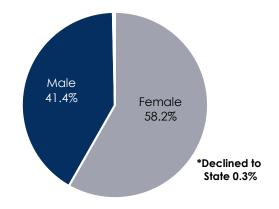
FTE: Represents the full time or part time assignment of employees. The FTE is .50 for an employee hired to work 20 hours per week. An agency with two employees

(headcount) working each 20 hours per week = 1 FTE.

The following information reflects the demographics of the 67,044 employees of Louisiana state government at the end of Fiscal Year 2021-2022. Data includes both classified and unclassified employees.

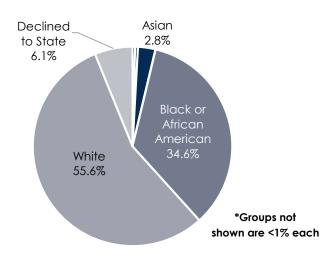
### Statewide Gender Headcount

| Gender            | Count  |
|-------------------|--------|
| Female            | 39,043 |
| Male              | 27,769 |
| Declined To State | 232    |



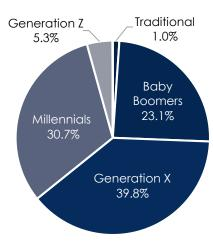
### **Statewide Race Headcount**

| Race                               | Count  |
|------------------------------------|--------|
| American Indian or Alaskan Native* | 279    |
| Asian                              | 1,888  |
| Black or African American          | 23,180 |
| Multi-Racial*                      | 309    |
| Native Hawaiian*                   | 26     |
| White                              | 37,245 |
| Declined To State                  | 4,117  |



### **Statewide Generation Headcount**

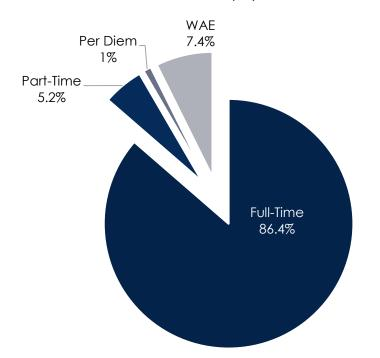
| Generation                             | Count  |
|----------------------------------------|--------|
| Traditional Workers (born before 1946) | 641    |
| Baby Boomers (1946-1964)               | 15,493 |
| Generation X (1965-1980)               | 26,695 |
| Millennials (1981-1996)                | 20,615 |
| Generation I (born after 1996)         | 3,563  |
| Declined To State                      | 37     |



\*Declined to State: <1%

### Statewide Employee Headcount by Employee Group

Includes Classified and Unclassified Employees



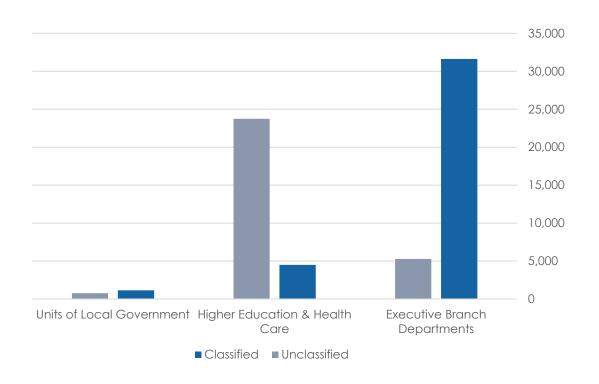
| Employee Group | Count  |
|----------------|--------|
| Full-Time      | 57,909 |
| Part-Time      | 3,516  |
| Per Diem       | 690    |
| WAE            | 4,929  |

Employee group is determined by an employee's full time equivalency (FTE) percent. A full time employee has a 100% FTE percent while a part-time employee will have less than 100% FTE on a regular basis. A Per Diem designation is assigned to an employee paid by a daily stipend. A WAE (While Actually Employed) designation is given when an employee's position involves duties considered seasonal, temporary or intermittent.



### Statewide Employee Headcount by Agency Type

Includes Classified and Unclassified Employees



At the close of Fiscal Year 2021-2022, Louisiana state government employed 67,044 employees. This workforce consisted of 37,260 classified employees and 29,784 unclassified employees. Employees are categorized by agency in which they are employed. The graph above and the chart below depict the number of employees by agency type: Executive Branch Departments, Higher Education<sup>1</sup> and Health Care<sup>2</sup> and Units Local of Government<sup>3</sup>.

| Agency Type                    | Classified<br>Headcount | Unclassified<br>Headcount |
|--------------------------------|-------------------------|---------------------------|
| Executive Branch Departments   | 31,622                  | 5,283                     |
| Higher Education & Health Care | 4,494                   | 23,741                    |
| Units of Local Government      | 1,144                   | 760                       |

- 1. Higher Education: includes Universities, Community Colleges, Technical Colleges, and Health Care Services.
- 2. Health Care Services: includes Medical Centers and the Louisiana State University Health Services Division.
- 3. Units of Local Government: includes employees of local governments who are subject to State Civil Service Rules.

# Department Headcounts

The following table represents the headcount (classified and unclassified) by Department at the close of FY 21-22. Headcount is considered the number of actual employees.

| Category                | Department or Agency Type                                                                     | Employees |
|-------------------------|-----------------------------------------------------------------------------------------------|-----------|
| Executive Branch        | Louisiana Department of Health                                                                | 7,956     |
| Executive Branch        | Department of Public Safety & Corrections – Corrections Services                              | 4,482     |
| Executive Branch        | Department of Transportation & Development                                                    | 4,151     |
| Executive Branch        | Executive Department (including DOA, Gov's Office, Nat'l Guard, GOHSEP, OCPR, OGB, OFI, etc.) | 3,970     |
| Executive Branch        | Department of Children & Family Services                                                      | 3,435     |
| Executive Branch        | Department of Public Safety & Corrections – Public Safety Services                            | 2,695     |
| Executive Branch        | Department of Education                                                                       | 1,241     |
| Executive Branch        | Department of Culture, Recreation & Tourism                                                   | 1,044     |
| Executive Branch        | Louisiana Workforce Commission                                                                | 947       |
| Executive Branch        | Department of State (includes Registrars of Voters)                                           | 789       |
| Executive Branch        | Department of Wildlife & Fisheries                                                            | 796       |
| Executive Branch        | Department of Veterans' Affairs                                                               | 794       |
| Executive Branch        | Department of Public Safety & Corrections – Office of Juvenile Justice                        | 689       |
| Executive Branch        | Department of Environmental Quality                                                           | 703       |
| Executive Branch        | Department of Revenue                                                                         | 679       |
| Executive Branch        | Department of Agriculture                                                                     | 606       |
| Executive Branch        | Department of Justice                                                                         | 544       |
| Executive Branch        | Retirement Systems (LASERS, Teachers, School Employees, State Police)                         | 321       |
| Executive Branch        | Department of Natural Resources                                                               | 303       |
| Executive Branch        | Civil Service Agencies; SCS, Ethics, Division of Administrative Law, Municipal Fire & Police  | 233       |
| Executive Branch        | Department of Insurance                                                                       | 227       |
| Executive Branch        | Department of Economic Development                                                            | 108       |
| Executive Branch        | Public Service Commission                                                                     | 77        |
| Executive Branch        | Department of Treasury                                                                        | 85        |
| Executive Branch        | Lieutenant Governor's Office                                                                  | 20        |
| Executive Branch        | Independent                                                                                   | 10        |
| Higher Ed & Health Care | Higher Education                                                                              | 27,817    |
| Higher Ed & Health Care | Health Care Services                                                                          | 418       |
| Quasi-State Agencies    | Ports, Levee Boards, Fresh Water Districts                                                    | 1,136     |
| Quasi-State Agencies    | Housing Authorities                                                                           | 747       |
| Quasi-State Agencies    | Executive Department                                                                          | 11        |
| Quasi-State Agencies    | Louisiana Law Institute                                                                       | 6         |
| Quasi-State Agencies    | Independent                                                                                   | 4         |

# Department Full Time Equivalents

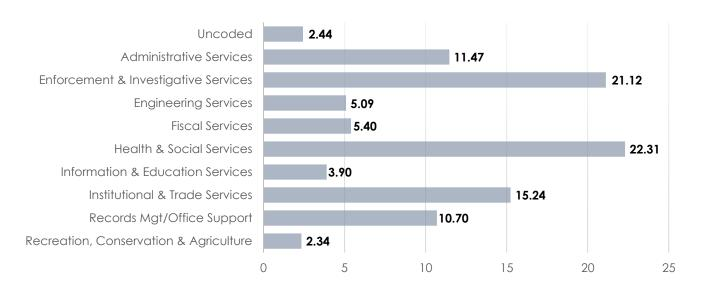
The following table represents the number of Full Time Equivalents (FTE) by Department (classified and unclassified) at the close of FY 21-22.

| Category                | Department or Agency Type                                                                     | FTE Value |
|-------------------------|-----------------------------------------------------------------------------------------------|-----------|
| Executive Branch        | Louisiana Department of Health                                                                | 7,180.30  |
| Executive Branch        | Department of Public Safety & Corrections – Corrections Services                              | 4,231.50  |
| Executive Branch        | Department of Transportation & Development                                                    | 4,098.00  |
| Executive Branch        | Executive Department (including DOA, Gov's Office, Nat'l Guard, GOHSEP, OCPR, OGB, OFI, etc.) | 3,538.18  |
| Executive Branch        | Department of Children & Family Services                                                      | 3,316.50  |
| Executive Branch        | Department of Public Safety & Corrections – Public Safety Services                            | 2,444.80  |
| Executive Branch        | Department of Education                                                                       | 1,053.70  |
| Executive Branch        | Louisiana Workforce Commission                                                                | 837.12    |
| Executive Branch        | Department of Wildlife & Fisheries                                                            | 762.70    |
| Executive Branch        | Department of Veterans' Affairs                                                               | 682.50    |
| Executive Branch        | Department of Public Safety & Corrections – Office of Juvenile Justice                        | 657.00    |
| Executive Branch        | Department of Environmental Quality                                                           | 674.00    |
| Executive Branch        | Department of Revenue                                                                         | 626.10    |
| Executive Branch        | Department of Culture, Recreation & Tourism                                                   | 627.25    |
| Executive Branch        | Department of Agriculture                                                                     | 574.62    |
| Executive Branch        | Department of State (includes Registrars of Voters)                                           | 543.50    |
| Executive Branch        | Department of Justice                                                                         | 519.25    |
| Executive Branch        | Retirement Systems (LASERS, Teachers, School Employees, State Police)                         | 284.00    |
| Executive Branch        | Department of Natural Resources                                                               | 282.00    |
| Executive Branch        | Department of Insurance                                                                       | 214.00    |
| Executive Branch        | Civil Service Agencies (SCS, Ethics, Division of Administrative Law, Municipal Fire & Police) | 172.00    |
| Executive Branch        | Department of Economic Development                                                            | 104.00    |
| Executive Branch        | Public Service Commission                                                                     | 76.00     |
| Executive Branch        | Department of Treasury                                                                        | 65.00     |
| Executive Branch        | Lieutenant Governor's Office                                                                  | 19.75     |
| Executive Branch        | Independent                                                                                   | 2.00      |
| Higher Ed & Health Care | Higher Education                                                                              | 24146.45  |
| Higher Ed & Health Care | Health Care Services                                                                          | 379.03    |
| Quasi-State Agencies    | Ports, Levee Boards                                                                           | 917.55    |
| Quasi-State Agencies    | Housing Authorities                                                                           | 407.14    |
| Quasi-State Agencies    | Independents                                                                                  | 4.00      |
| Quasi-State Agencies    | Executive Department                                                                          | 3.00      |
| Quasi-State Agencies    | Legislative                                                                                   | 1.00      |

# Classified Service Statistics

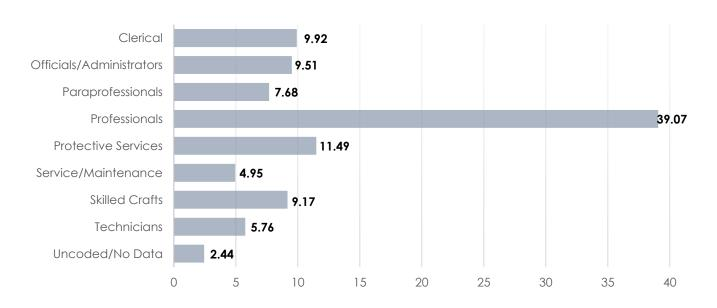
### Classified Employees by Occupational Group

The graph below depicts the occupational groups of classified state employees at the close of FY 21-22.



### Classified Employees by EEO-4 Category

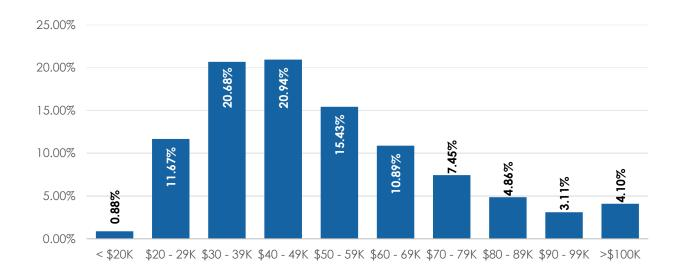
Under Public Law 88-352, Title VII of the Civil Rights Act of 1964, as amended by the Equal Employment Opportunity Act of 1972, all State and local governments that have 15 or more employees are required to keep records and to make such reports to the Equal Employment Opportunity Commission as are specified in the regulations of the Commission. The graph below depicts the state's classified workforce by EEO-4 category at the close of FY 21-22.



# Classified Service Statistics

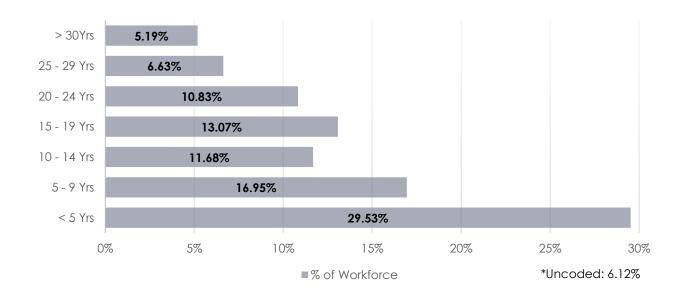
### Salary Distribution of Full-Time Classified Employees

The graph below represents the salary distribution of classified state employees. As depicted in the chart, almost 55 percent of the classified workforce earns an annual salary of less than \$50,000.



### **Length of Service – Classified Employees**

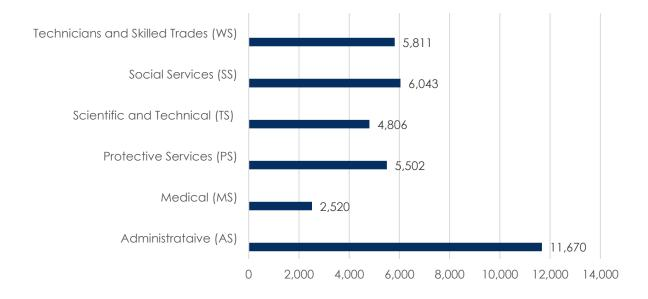
The data represented below indicates that at the close of FY 21-22, 46 percent of classified employees had less than ten years of state service. Career service employees with more than twenty years of service comprised of more than 22 percent of the workforce.



# Classified Service Statistics

### Number of Classified Employees by Pay Schedule

The graph below represents the number of classified state employees by pay schedule at the close of FY 21-22.



\*Note: The number of classified employees by pay schedule does not include employees of Louisiana State Police.

# Workforce Trends

### **FTE Employment Levels**

The chart below depicts employment levels in Louisiana state government from Fiscal Year 2013 to Fiscal Year 2022. It represents the total Full-Time Equivalents for both classified and unclassified.



|                                                         | Trend of State Employment Levels 2013 – 2022              |        |        |        |        |        |        |        |        |  |
|---------------------------------------------------------|-----------------------------------------------------------|--------|--------|--------|--------|--------|--------|--------|--------|--|
|                                                         | (Total Full-Time Equivalents – Classified & Unclassified) |        |        |        |        |        |        |        |        |  |
| 2013 <b>2014 2015 2016 2017 2018 2019 2020 2021 202</b> |                                                           |        |        |        |        |        |        |        | 2022   |  |
| 66,930                                                  | 61,761                                                    | 60,926 | 61,306 | 61,963 | 62,094 | 63,461 | 62,458 | 61,524 | 59,444 |  |

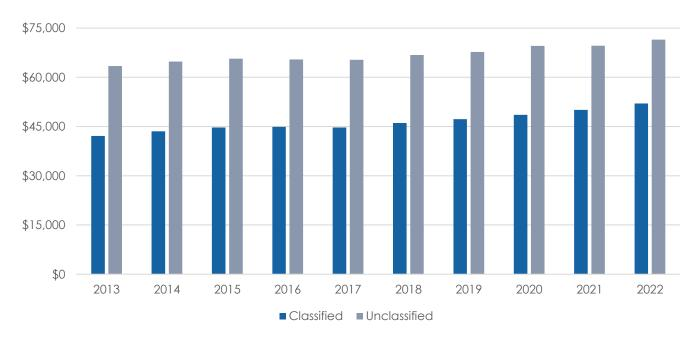
# Workforce Trends

### **Average Annual Pay Rate**

The chart below depicts the average annual pay rate of for full-time classified employees compared to full-time unclassified employees.

\*Note: The annual rates of pay do not include rates of pay for State Police.

Fiscal Year 2021-2022 CLASSIFIED: \$52,046 vs. UNCLASSIFIED: \$71,476



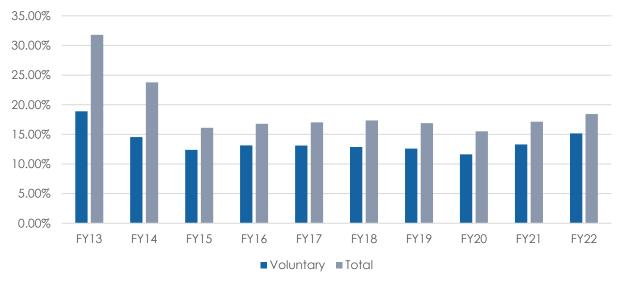
| Trend of Average Annual Pay Rates for Full-Time Employees |                                  |          |          |          |          |          |          |          |          |          |
|-----------------------------------------------------------|----------------------------------|----------|----------|----------|----------|----------|----------|----------|----------|----------|
|                                                           | (*does not include State Police) |          |          |          |          |          |          |          |          |          |
| 2013 2014 2015 2016 2017 2018 2019 2020 2021 202          |                                  |          |          |          |          |          |          |          | 2022     |          |
| Classified                                                | \$42,140                         | \$43,525 | \$44,738 | \$44,907 | \$44,737 | \$46,102 | \$47,237 | \$48,583 | \$50,055 | \$52,046 |
| Unclassified                                              | \$63,426                         | \$64,784 | \$65,694 | \$65,414 | \$65,357 | \$66,816 | \$67,724 | \$69,597 | \$69,652 | \$71,476 |

# Classified Employee Turnover

The data presented in the graph below is based on an analysis of the number of classified employees serving in non-temporary positions who separated from state service during each fiscal year presented. This data does not reflect the following: separations of unclassified employees, separations of temporary classified employees and transfers from one state agency to another.

The data represents Voluntary Turnover, (separation from state service due to resignation, retirement or death) and Total Turnover (Voluntary Turnover plus Involuntary Turnover). Involuntary Turnover represents separation from state service through dismissal, layoff, separation during probationary period, or non-disciplinary removals.





| Trend of Turnover Rates for Classified Employees |          |          |          |          |          |         |         |         |         |         |
|--------------------------------------------------|----------|----------|----------|----------|----------|---------|---------|---------|---------|---------|
|                                                  | FY 12-13 | FY 13-14 | FY 14-15 | FY 15-16 | FY 16-17 | FY17-18 | FY18-19 | FY19-20 | FY20-21 | FY21-22 |
| Voluntary                                        | 18.89%   | 14.53%   | 12.38%   | 13.14%   | 13.10%   | 12.86%  | 12.59%  | 11.63%  | 13.29%  | 15.16%  |
| Total                                            | 31.80%   | 23.78%   | 16.09%   | 16.79%   | 17.01%   | 17.35%  | 16.89%  | 15.52%  | 17.13%  | 18.42%  |

**NOTE:** The privatization of state hospitals and the corresponding layoffs during Fiscal Year 12-13 and Fiscal Year 13-14, in conjunction with a large number of retirements, contributed to the increase in statewide turnover.

# Fiscal Year Reports

The following reports are available upon request. Please contact the Public Information Office at the Department of State Civil Service at 225.219.9462 for more information.

### **Report on State Employment**

This report is compiled by using information collected and maintained pursuant to La. R.S. 42:289 and La. R.S. 42:290. Data is collected by the Department of State Civil Service on a weekly basis and reflects actual data reported by state agencies. This report can be accessed on the Department's website: <a href="http://www.civilservice.louisiana.gov/Publications/WeeklyReport.aspx">http://www.civilservice.louisiana.gov/Publications/WeeklyReport.aspx</a>

### **Annual Pay Plan Review**

State Civil Service is required by Civil Service Rule 6.2 to conduct an annual review of the compensation plan for classified state employees and to recommend appropriate changes based upon the results. The purpose of this review is to provide an analysis of the health of the SCS pay schedules as compared to the market in order to remain competitive in recruiting and retaining qualified personnel. <u>Copies of this report are available upon request</u>.

### Report on Spanish Speaking Persons

This report was prepared in response to House Concurrent Resolution Number 110 of the 2010 Regular Session of the Legislature. On an annual basis, the report provides information regarding delivery of services to Spanish speaking persons with limited English proficiency. Copies of this report are available upon request.

### **Workforce Utilization Report**

This report is prepared in compliance with House Concurrent Resolution Number 10 of the 1980 Regular Session of the Louisiana Legislature. It contains data on the employment of women and minorities in state government. Copies of this report are available by request.

### FY2021-2022 Annual Payments Report

Prepared for the State Civil Service Commission, this report outlines payments by state agencies made under Civil Service Rules for Rewards and Recognition, Optional Pay, Attainment of Advance Degree and Gainsharing & Exceptional Performance Activity. Copies of this report are available by request.

### FY2021-2022 Annual Turnover Report

Prepared for the State Civil Service Commission, this report contains data classified employee turnover. Copies of this report are available upon request.

### FY2021-2022 Report on Turnover Rates

Prepared for the Joint Legislative Committee on the Budget, this report is compiled in accordance with La. R.S. 42:1601. The report outlines the turnover and turnover rate for each agency and the costs associated with the turnover, the five job classifications with the highest turnover rate and the five agencies and job classifications for which cost of turnover is the highest. Copies of this report are available upon request.

### Report on State Employee Layoffs

Prepared monthly for the Louisiana State Legislature, this report outlines the number of positions targeted for abolishment and the number of employees actually laid off from state service. <u>Copies of this report are available upon request</u>.

### **CONTACT INFORMATION**

| BYRON P. DECOTEAU, JR.,<br>MSHLD, PHR, SHRM-CP<br>DIRECTOR | CHRIS DEER, CCP<br>Deputy director |
|------------------------------------------------------------|------------------------------------|
| 225.342.8272                                               | 225.219.9424                       |
| byron.decoteau@la.gov                                      | chris.deer@la.gov                  |
| NICOLE TUCKER, MBA, CCP                                    | BRANDON SCIVICQUE                  |
| CHIEF OPERATING OFFICER                                    | Chief Financial Officer            |
| 225.342.8264                                               | 225.342.0339                       |
| nicole.tucker@la.gov                                       | brandon.scivicque@la.gov           |
| LINDSAY RUIZ DE CHAVEZ PUBLIC INFORMATION DIRECTOR         |                                    |

225.219.9462 lindsay.ruiz@la.gov

### State Civil Service

P.O. Box 94111 Baton Rouge, LA 70804-9111 225.342.8274 www.civilservice.la.gov scsinfo@la.gov

